

Solid and crystal clear cube, providing large surface contact for fast beverage cooling. Allows excellent displacement of liquid and enhances drink presentation. These units have an integrated storage bin for compact space utilisation


- Reliable operation and easy installation
- Maximum performance
- Heavy duty machine
- Stainless Steel construction
- Hygienic and clean
- Self-contained unit
- Easy to access ice
- Removable legs
- Efficient production

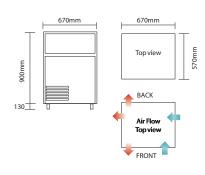


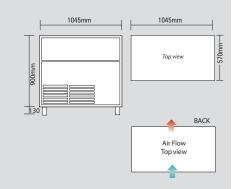
REFRIGERATION

Self Contained Solid Ice Cube IM0065SSC Self Contained Solid Ice Cube IM0113SSC

	IM0065SSC	IM0113SSC
Bromic Part Number	3935148	3935123
Maximum Daily Production kg/24hr*	59kg	113kg
Storage Bin Capacity	30kg	50kg
Dimensions (mm) Without Legs	670w x 570d x 900h	1045w x 570d x 900h
Legs (mm)	135h	135h
Max. ambient temp (°C)	32°C	32°C
Power Consumption (Watts)	650W	1200W
Plug supplied	Yes, 10amp	Yes, 10amp
Net weight (kg)	61kg	94kg
Refrigerant	R134a	R404a
Colour	Stainless Steel	Stainless Steel
Power Usage*	13KWh/24hr	24KWh/24hr
* Production/Power usage based on 10°C ambient temp and		
10°C water temp		
4U Selecting the		









Self Contained Solid Ice Cube